



Trojan Ethical Global Income Fund

All data as at 28 February 2025

taml.co.uk

The investment objective of the Trojan Ethical Global Income Fund is to seek to achieve income with the potential for capital growth in the medium term (3 to 5 years). The Fund's investment policy is to invest at least 80% of its assets globally in equities and equity-related securities. It may also invest in government and public securities (such as sovereign debt and treasury bills), corporate bonds, real estate (via REITs), cash, cash equivalents (including money-market instruments) and deposits. Any comparisons against indices are for illustrative purposes only. The Fund will invest in accordance with the parameters of its Ethical Exclusion Criteria.

PRICES

120.69p

111.14p

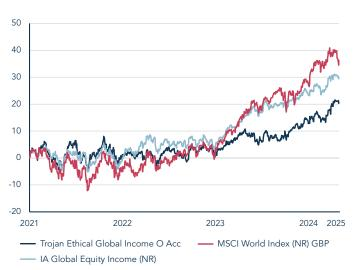
YIELD* 2.4%

fund size £28m

Z.4 /0

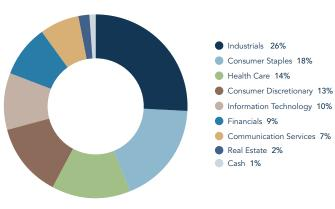
'O' income shares *historic dividend yield

PERCENTAGE GROWTH FROM 01/11/2021 TO 28/02/2025



ASSET ALLOCATION

'O' accumulation shares 'O' income shares



Asset allocation subject to change

Total Return to 28 February 2025	01/11/2021 Since launch	28/02/2022 3 year	29/02/2024 1 year	31/08/2024 6 months
Trojan Ethical Global Income Fund O Acc	+20.7%	+21.8%	+10.5%	+8.6%
IA Global Equity Income (NR)	+30.2%	+32.1%	+12.1%	+6.1%
MSCI World Index (NR) GBP	+36.2%	+42.7%	+16.2%	+9.1%

Discrete Calendar Annual Returns	2021#	2022	2023	2024	2025 YTD
Trojan Ethical Global Income Fund O Acc	+5.7%	-4.1%	+4.8%	+7.4%	+5.8%

*Since Launch, 01 November 2021

Source: Lipper

Past performance is not a guide to future performance

February Commentary

Your Fund returned +0.4% during the month compared to -2.0% for the MSCI World Index (NR) GBP.

We started a new investment in Siemens during the first two months of 2025.

Siemens is a high quality German industrial business which is going through a period of change which we think will be to the benefit of shareholders. The company is involved in automation, electrification, mobility and healthcare. A reputation for producing reliable highly engineered products, which are process critical and therefore highly costly to the customer if they fail, make for a strong competitive advantage by discouraging switching to alternative suppliers. The company is also a leader in industrial software.

Siemens is going through a process of simplification, which we believe will unlock significant value. Specifically, the company still retains a majority stake in Siemens Healthineers, which we believe will likely be fully spun off to shareholders by the end of 2025. Siemens Healthineers is a fine business, but with different capital requirements and competitive dynamics. Given the success of other industrial businesses that went through a process of

portfolio simplification, we believe Siemens will benefit from these actions and might look to go even further by addressing both their Mobility and Financial Services businesses. The resulting company will have faster growth and lower capital intensity.

In the long-term term, demand is supported by the need to upgrade the electricity grid as economies decarbonise and the industrial base becomes more digitised. The shares are good value with an attractive dividend yield.

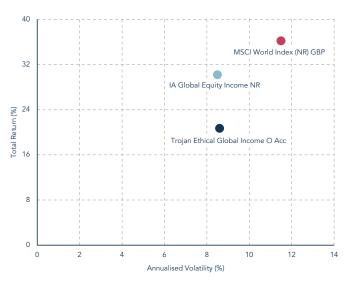
We funded this investment by completely exiting the positions in Domino's Pizza and Johnson & Johnson. The new investments offer us the opportunity to improve the portfolio's quality and growth rate, without sacrificing our income and valuation discipline.

The portfolio ended the period with 29 investments.





RETURN VS VOLATILITY SINCE LAUNCH (01/11/2021)



Source: Lipper

RISK ANALYSIS

RISK ANALTSIS			
Risk analysis since launch (01/11/2021)	Trojan Ethical Global Income O Acc	IA Global Equity Income (NR)	MSCI World Index NR (£)
Total Return	+20.7%	+30.2%	+36.2%
Max Drawdown ¹	-10.4%	-9.3%	-15.3%
Best Month	+5.4%	+5.2%	+7.7%
Worst Month	-5.7%	-5.0%	-5.5%
Positive Months	+53.8%	+61.5%	+61.5%
Annualised Volatility ²	+8.6%	+8.5%	+11.5%

¹ Measures the worst investment period

Source: Lipper Past performance is not a guide to future performance

FUND INFORMATION

A copy of the latest Prospectus and the KIID for each class (in English) upon which you should base your investment decision is available from Waystone Management (UK) Limited, the Fund's Authorised Corporate Director, (Authorised and Regulated by the Financial Conduct Authority) at www.waystone.com.

Investment Manager	
Troy Asset Management L	imited
33 Davies Street	
London W1K 4BP	
Tel: 020 7499 4030	
Fax: 020 7491 2445	
email: busdev@taml.co.uk	
Co-Fund Manager	James Harries
Co-Fund Manager	Tomasz Boniek
Currency	£ Sterling
Launch Date	01 November 2021

TOP 10 HOLDINGS

Paychex	6.6%
CME Group	5.8%
Reckitt Benckiser	5.0%
ADP	4.9%
Amadeus IT	4.7%
Nintendo	4.4%
Microsoft	4.2%
Novartis	4.1%
PepsiCo	4.1%
RELX	3.8%
Total Top 10	47.7%
19 Other Equity holdings	51.2%
Cash	1.1%
TOTAL	100.0%
Holdings subject to change.	

RESPONSIBLE INVESTMENT







Dealing

Daily at noon Tel: 0345 608 0950

ISINs

GB00BNR5HJ67 (O Acc), GB00BNR5HK72 (O Inc) GB00BNR5HL89 (S Acc), GB00BP8Z0C36 (S Inc)

SEDOL

BNR5HJ6 (O Acc) BNR5HK7 (O Inc)

Bloomber

TREGIOG_LN (O Acc), TREGIOB LN (O Inc)

Ongoing Charges (capped)

'O' (ordinary) shares: 0.92% 'S' (charity) shares: 0.82%

Pricing

"O" share class prices published daily in the FT

Dividend Ex Dates

1 May, 1 August, 1 November, 1 February (final)

Dividend Pay Dates

30 June, 30 September, 31 December, 31 March (final)

Historic Dividend Yield

(O Inc shares) 2.40%

Benchmarks

For more information on the benchmarks used please refer to the 'use of benchmarks' section in the fund information sheet, available from our <u>website</u>.

Registrar

Waystone Transfer Agency Solutions (UK) Limited

Auditor

Ernst & Young LLP

Depositary

The Bank of New York Mellon (International) Limited

² Measured by standard deviation of annual returns





Important Information

Please refer to Troy's Glossary of Investment terms here. Fund performance data provided is calculated net of fees with income reinvested unless stated otherwise. All performance and income data is in relation to the stated share class, performance of other share classes may differ. Past performance is not a guide to future performance. Overseas investments may be affected by movements in currency exchange rates. The value of an investment and any income from it may fall as well as rise and investors may get back less than they invested. The historic yield reflects distributions declared over the past twelve months as a percentage of the fund's price, as at the date shown. It does not include any preliminary charge and investors may be subject to tax on their distributions. Any reference to benchmarks are for comparative purposes only. Tax legislation and the levels of relief from taxation can change at any time. Any change in the tax status of a Fund or in tax legislation could affect the value of the investments held by the Fund or its ability to provide returns to its investors. The tax treatment of an investment, and any dividends received, will depend on the individual circumstances of the investor and may be subject to change in the future. The yield is not guaranteed and will fluctuate. Any objective will be treated as a target only and should not be considered as an assurance or guarantee of performance of the Fund or any part of it. The fund may use currency forward derivatives for the purpose of efficient portfolio management.

Neither the views nor the information contained within this document constitute investment advice or an offer to invest or to provide discretionary investment management services and should not be used as the basis of any investment decision. Any decision to invest should be based on information contained in the prospectus, the relevant key investor information document and the latest report and accounts. The investment policy and process of the fund(s) may not be suitable for all investors. If you are in any doubt about whether the fund(s) is/are suitable for you, please contact a professional adviser. References to specific securities are included for the purposes of illustration only and should not be construed as a recommendation to buy or sell these securities. Although Troy Asset Management Limited considers the information included in this document to be reliable, no warranty is given as to its accuracy or completeness. The opinions expressed are expressed at the date of this document and, whilst the opinions stated are honestly held, they are not guarantees and should not be relied upon and may be subject to change without notice. Third party data is provided without warranty or liability and may belong to a third party.

The Fund is registered for distribution to the public in the UK but not in any other jurisdiction. The sub-funds are registered for distribution to professional investors only in Ireland.

This is an advertising document, the distribution offering of certain share classes of the sub-funds of Trojan Investment Funds ("Shares") in Switzerland is made exclusively to, and directed at, qualified investors ("Qualified Investors") within the meaning of Art. 10 para. 3 and 3ter CISA. Qualified Investors can obtain the relevant documents of the fund as well as the annual report may be obtained free of charge from the representative. In Switzerland, the representative and the paying agent is REYL & Cie Ltd, Rue du Rhône 4, CH-1204 Geneva, web:www.reyl.com.

Certain sub-funds are registered in Singapore and the offer or invitation to subscribe for or purchase Shares in Singapore is an exempt offer made only: (i) to "institutional investors"" (as defined in the Securities and Futures Act, pursuant to Section 304 of the Securities and Futures Act, Chapter 289 of Singapore, as amended or modified (the ""SFA""); (ii) to ""relevant persons"" (as defined in Section 305(5) of the SFA) pursuant to Section 305(1) of the SFA, and where applicable, the conditions specified in Regulation 3 of the Securities and Futures (Classes of Investors) Regulations 2018; (iii) to persons who meet the requirements of an offer made pursuant to Section 305(2) of the SFA; or (iv) pursuant to, and in accordance with the conditions of, any other applicable exemption provisions of the SFA.

All references to FTSE indices or data used in this presentation is © FTSE International Limited ("FTSE") 2025. 'FTSE ®' is a trade mark of the London Stock Exchange Group companies and is used by FTSE under licence.

Issued by Troy Asset Management Limited, 33 Davies Street, London W1K 4BP (registered in England & Wales No. 3930846). Registered office: 33 Davies Street, London W1K 4BP. Authorised and regulated by the Financial Conduct Authority (FRN: 195764) and registered with the U.S. Securities and Exchange Commission ("SEC") as an Investment Adviser (CRD: 319174). Registration with the SEC does not imply a certain level of skill or training. Any fund described in this document is neither available nor offered in the USA or to U.S. Persons.

© Troy Asset Management Ltd 2025.

